















## The Davidson

5 Bed / 3 Bath 2 Car Front Entry Garage on Crawl



BREAKFAST 10'-1" x 9'-1"

KITCHEN 12'-6" x 12'-10"/

OPT. DROPPED TRAY CEILING

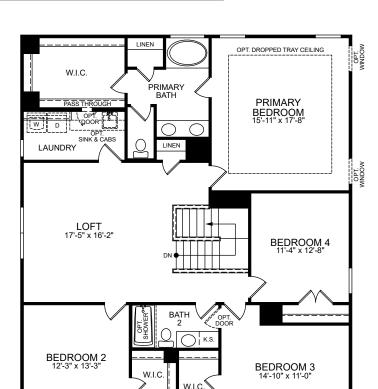
DINING 12'-3" x 11'-0"

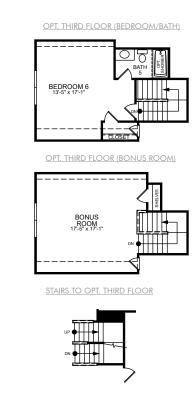
---------

LIVING 12'-3" x 10'-11"

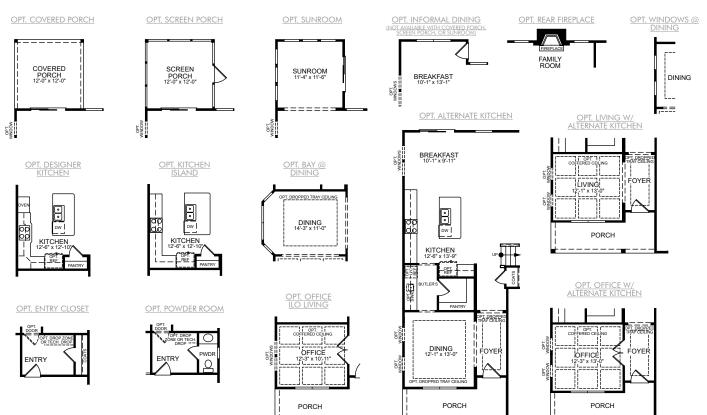
**PORCH** 

FOYER





## First Floor Options



GUEST SUITE 11'-4" x 11'-9"

**ENTRY** 

2-CAR GARAGE 19'-9" x 23'-1"

FAMILY ROOM 15'-6" x 19'-5"

## Second Floor Options

